

Iron Deficiency and Anemia

Exploring the impact and opportunities on maternal and newborn outcomes

October 18, 2024
Danylle Kappler, MD and Mark Tomlinson, MD

Conflicts of Interest

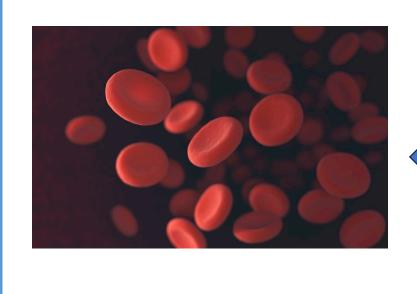
• We have no financial disclosures



Objectives

- Review role of Iron in human physiology
- Effects of Iron Deficiency (ID) and Iron Deficiency Anemia (IDA)
 - Neonatal and Maternal
 - Prevalence of Anemia and Iron Deficiency in Pregnancy
- Clinical guidelines and recommendations
- Quality Improvement Project at Providence**






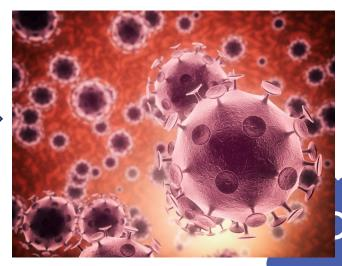








Fe



Maternal Complications of ID and IDA

- Fatigue
- Reduced quality of life
- Preterm labor
- Placental abruption
- Postpartum hemorrhage
- Preeclampsia
- Cesarean Delivery
- Postpartum depression
- Severe Maternal Morbidity and Mortality

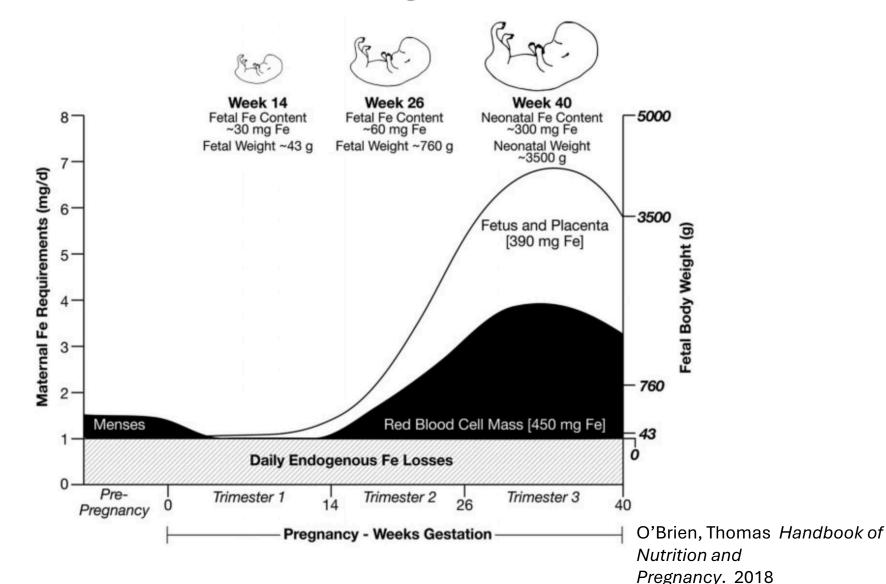


Neonatal Outcomes Associated with Maternal ID and IDA

- Preterm delivery
- Small for Gestational Age
- Lower APGAR Score
- Perinatal mortality
- Neurodevelopmental & behavioral abnormalities in childhood
- Impaired bonding

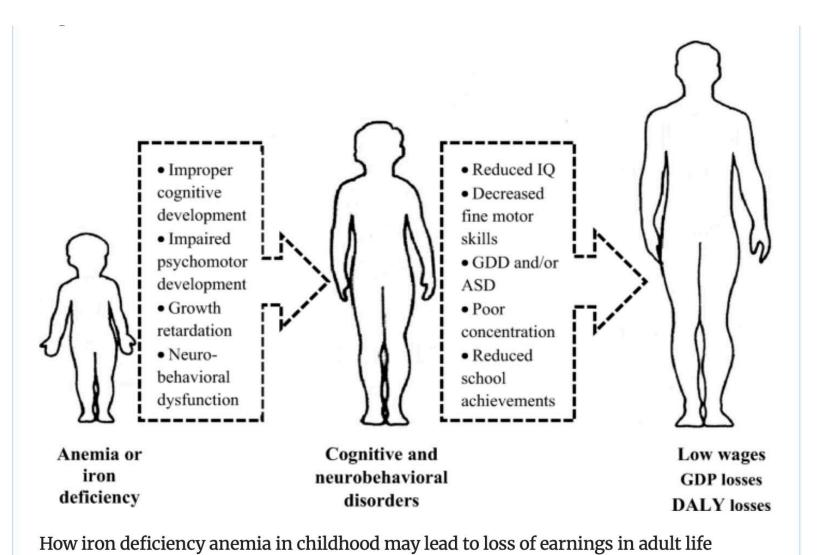


Iron demands in Pregnancy





Neonatal effects cause lifelong outcomes



Pivina L, et al *Journal of Molecular Neuroscience*. 2019



Anemia in Pregnancy

	Definition Hgb(Hct)	Prevalence (%)	Prevalence of Hgb<10 g/dl (%)	Providence^^ Prevalence (%)
1 _{st} trimester	<11.0 (33.0)	1.8		3.5
2 _{nd} trimester	<10.5 (32.5)	8.2		
3rd trimester	<11.0 (33.0)	27.4		23.4
Non-Hispanic white			1.8%	
Non-Hispanic Black			3.5%	



Iron deficiency in Pregnancy

	ACOG Definition Ferritin (mg/dl)	ACOG/Mei* Prevalence (n=1171)	Auerbach, 2019** Prevalence (n=102)	Providence** Prevalence (n=1296)
1 st trimester (%)		6.9	42	39.6
2 nd trimester (%)	<10 (2008) <30 (2021)	14.3		
3 rd trimester (%)	<30 (2021)	29.5		

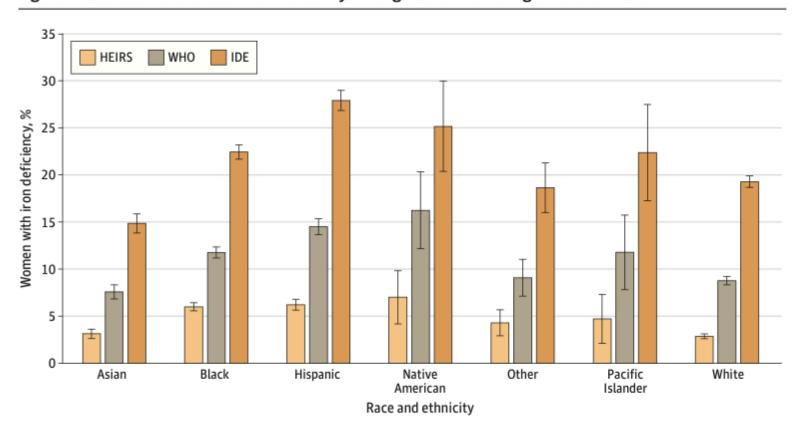
^{*}Prevalence based on limited data and rates defined based on ferritin <12 mg/dl



^{**} Ferritin <30 mg/dl

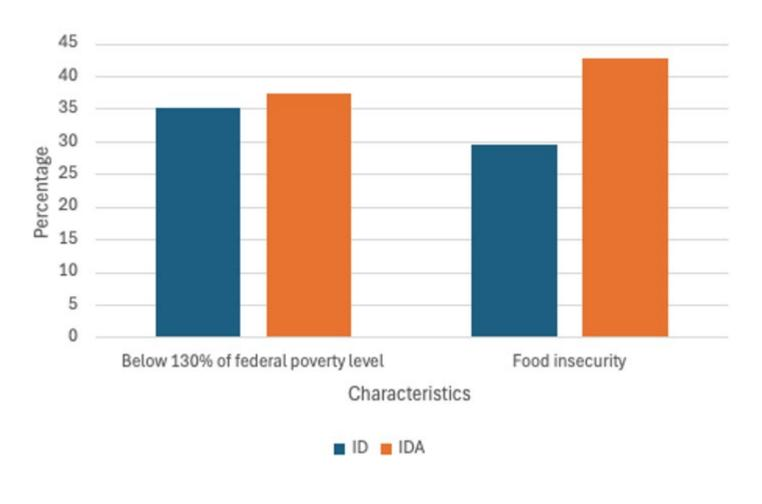
Iron deficiency and Race

Figure 1. Absolute Prevalence of Iron Deficiency Among 40 381 Women Aged 25 to 54 Years



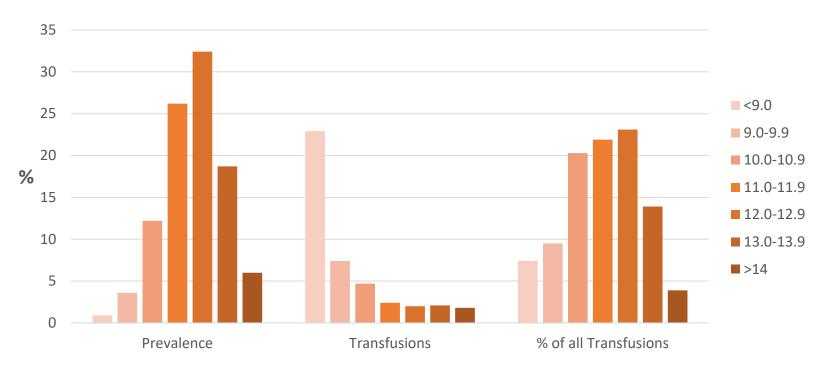
Iron deficiency was defined according to 3 definitions: Hemochromatosis and Iron Overload Screening (HEIRS) Study, World Health Organization (WHO), and iron-deficient erythropoiesis (IDE). Women who reported 2 or more racial and ethnic groups or unknown race and ethnicity were classified as other. Error bars denote 95% CIs.

Social Determinants of Health Affect ID and IDA





Anemia at Admission and Transfusion at Providence

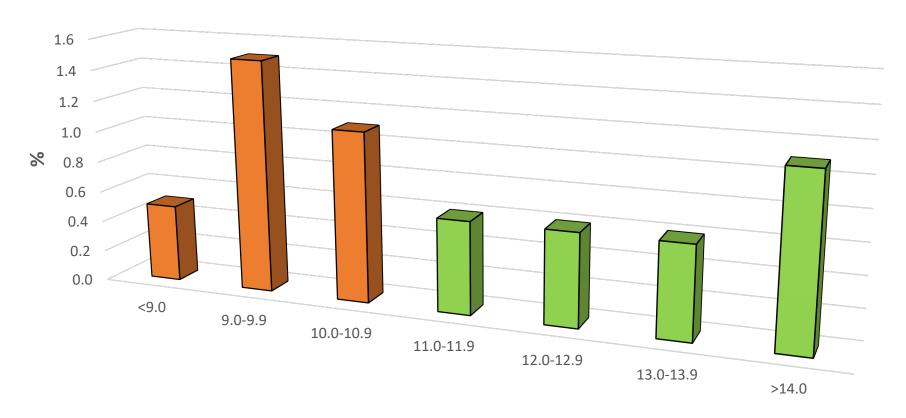


N=22,092 Delivery Admissions from 1/21-12/23



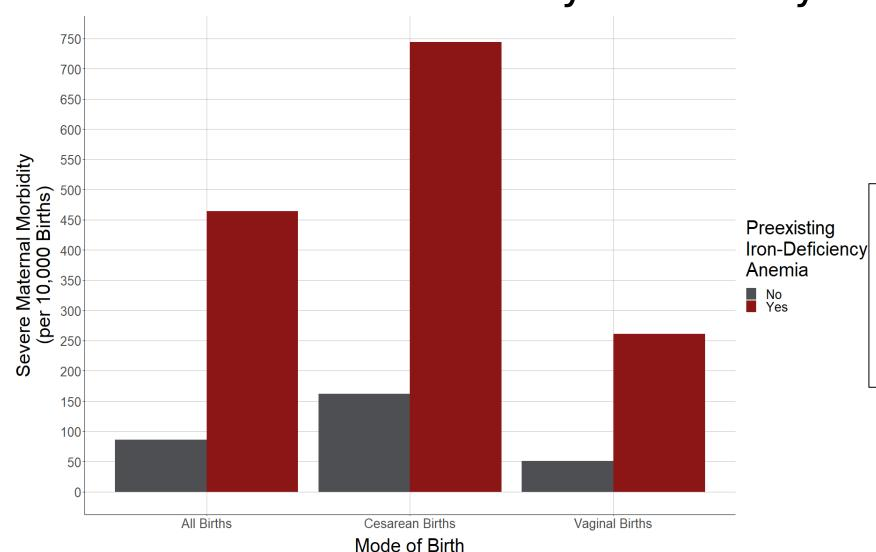
Anemia at Admission and SMM without Transfusion

SMM without Transfusion Rate





Severe Maternal Morbidity & Mortality and Anemia



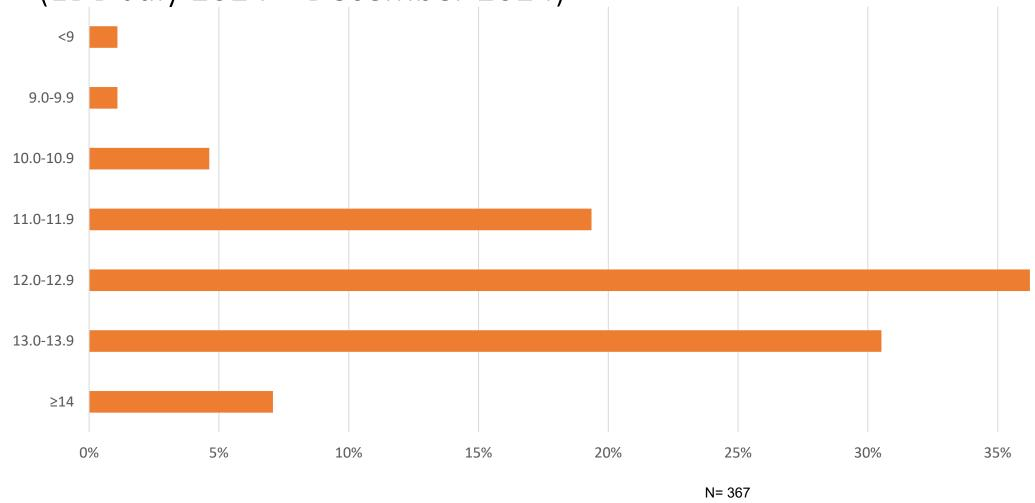
Among women with Cesarean Birth, the proportion of SMM that is due to preexisting anemia is 30%.



Leonard et al *American Journal of Obstetrics and Gynecology*. 2020 Courtesy of Dr. Elliott Main, CMQCC

Distribution of Hgb Values when Ferritin <30 in early pregnancy

(EDD July 2024 – December 2024)





ACOG Recommendations

- Low dose iron supplementation (27 mg daily) is recommended starting in the first trimester to decrease the prevalence of maternal anemia at delivery (Level A)
- All Pregnant women should be screened for anemia in the first trimester and at 24-28 wks GA (Level C)
- Failure to respond to iron treatment should prompt further evaluation (Level C)
- ACOG defines iron deficiency as ferritin <30





Iron deficiency and anaemia in women and girls

Anaemia is an under-recognised and undertreated chronic state that adversely impacts more than 2 billion people worldwide, predominantly women, the fetus and children. Iron deficiency is the most common micronutrient deficiency worldwide and is the most frequent cause of anaemia.





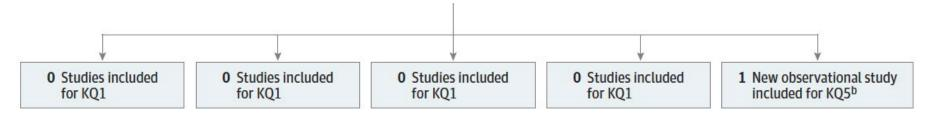
USPSTF Recommendation Statement, Updated 2024

Recommendation Summary

Population	Recommendation	Grade
Asymptomatic pregnant adolescents and adults	The USPSTF concludes that the current evidence is insufficient to assess the balance of benefits and harms of screening for iron deficiency and iron deficiency anemia in pregnant persons to prevent adverse maternal and infant health outcomes.	I
Asymptomatic pregnant adolescents and adults	The USPSTF concludes that the current evidence is insufficient to assess the balance of benefits and harms of routine iron supplementation in pregnant persons to prevent adverse maternal and infant health outcomes.	I

Absence of evidence of benefit is not the same as evidence of no benefit

Evidence for Screening for ID and ID anemia





Summary

- ID & IDA are common and associated with adverse maternal and infant outcomes
- IDA is a late consequence of ID
- Incidence of anemia increases as pregnancy progresses due to increased iron demands of pregnancy
- Disparities exist in both prevalence of anemia and incidence of adverse outcomes
- Recommendations are lacking from national/international organizations
- More studies are needed



References

- ACOG Practice Bulletin, Anemia in Pregnancy #233, 2021
- Auerbach M, Abernathy J, Juul S, Short V, Derman R. Prevalence of iron deficiency in first trimester, nonanemic pregnant women. J Matern Fetal Neonatal Med. 2021 Mar;34(6):1002-1005. doi: 10.1080/14767058.2019.1619690. Epub 2019 Jun 3. PMID: 31154873.
- Barton et al., JAMA Netw Open. 2024 7(6):e2413967. doi:10.1001/jamanetworkopen.2024.13967
- Bothwell TH. Iron Requirements in pregnancy and strategies to meet them. *The American Journal of Clinical Nutrition*. 2000;72(1). doi:10.1093/ajcn/72.1.257s
- Cantor A, Holmes R, Bougatsos C, et al. Screening and Supplementation for Iron Deficiency and Iron Deficiency Anemia During Pregnancy: Systematic Review to Update the U.S. Preventive Services Task Force Recommendation [Internet]. Rockville (MD): Agency for Healthcare Research and Quality (US); 2024 Aug. (Evidence Synthesis, No. 239.) Available from: https://www.ncbi.nlm.nih.gov/books/NBK606250/
- International Federation of Gynecology and Obstetrics. Iron deficiency and anaemia in women and girls. 2023. Available from: <u>Iron deficiency and anaemia in women and girls | Figo</u>
- Leonard SA, Main EK, Lyell DJ, Butwick AJ, Carmichael SL. 244: Antepartum Iron-Deficiency Anemia: An opportunity to reduce severe maternal morbidity. *American Journal of Obstetrics and Gynecology*. 2020;222(1). doi:10.1016/j.ajog.2019.11.260
- Mei Z, Cogswell ME, Looker AC, Pfeiffer CM, Cusick SE, Lacher DA, Grummer-Strawn LM. Assessment of iron status in US pregnant women from the National Health and Nutrition Examination Survey (NHANES), 1999-2006. Am J Clin Nutr. 2011 Jun;93(6):1312-20. doi: 10.3945/ajcn.110.007195. Epub 2011 Mar 23. PMID: 21430118.
- O'Brien KO, Thomas CE. Iron Requirements and adverse pregnancy outcomes. Handbook of Nutrition and Pregnancy. Published online 2018:31-49. doi:10.1007/978-3-319-90988-2_2
- Pivina L, Semenova Y, Doşa MD, Dauletyarova M, Bjørklund G. Iron deficiency, cognitive functions, and neurobehavioral disorders in children. Jou of Molecular Neuroscience. 2019;68(1):1-10. doi:10.1007/s12031-019-01276-1
- Weyand, A. C., Chaitoff, A., Freed, G. L., Sholzberg, M., Choi, S. W., & McGann, P. T. (2023). Prevalence of Iron Deficiency and Iron-Deficiency An US Females Aged 12-21 Years, 2003-2020. JAMA, 329(24), 2191–2193. https://doi.org/10.1001/jama.2023.8020

Quality Improvement Project at Providence

- Main outcome measure: Anemia at Admission for Delivery
- First trimester testing ferritin
 - Recommendation of oral iron supplementation if ferritin <30
- 28 week Hemoglobin testing
 - Recommendation of oral iron supplementation if Hgb <12
- Improved follow up for anemia



Patient Handout



Iron and Anemia Prevention for the Health of You and Baby

- Low iron can result in iron deficiency and anemia. These are common during pregnancy and can cause problems for you and your baby.
- Low iron raises the chances of problems like pre-eclampsia (high blood pressure), early delivery, low birth weight, and bleeding after birth. It can lead to more serious health problems.

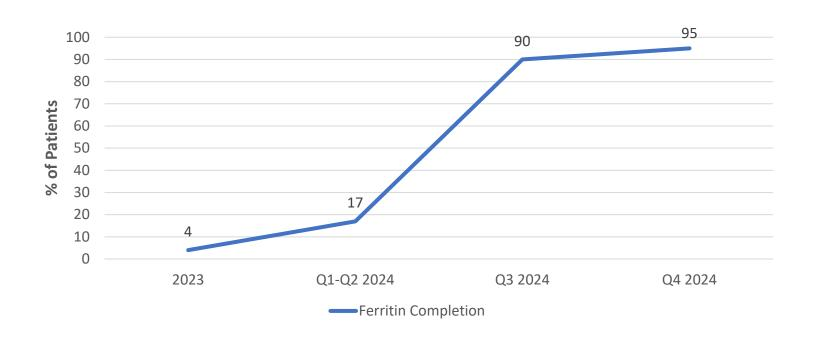


- Even if you do not have anemia now, you might need iron. Your body and your baby need more iron as your pregnancy goes on.
- Iron is important for your baby's brain as well as other basic functions in your baby's body.
- People who get enough iron during pregnancy are less likely to have babies with autism and learning issues.
- After giving birth, having enough iron can reduce feelings of sadness and tiredness for you. And, if you choose to breastfeed, iron can help with breastfeeding success.

Talk to your OB provider to get your iron levels tested. We encourage all pregnant patients to receive a screening early in pregnancy.



Ferritin testing in First trimester by EDC





Protocol

EVALUATION AND TREATMENT:

Definition	Hemoglobin	Ferritin	Treatment	Nursing Education	Follow Up	
Iron Deficiency w/o Anemia	>11 g/dL	Ferritin <30 mg/L	Oral Iron 325 mg daily or every other day	Nutritional education		
Mild to Moderate Iron Deficiency Anemia	9-10.9 g/dL	Ferritin <30 mg/L	Oral Iron 325 mg daily or every other day	Nutritional education	Recheck CBC q 4-6 weeks- If Hgb rise <1gm: Discuss oral iron use, discuss barriers to	
Severe Iron Deficiency Anemia	<9 g/dL	Ferritin <30 mg/L	Oral Iron 650 mg daily	Nutritional education	use, consider higher doses o Reassign plan based on trimester, Hgb, and Risk	
Anemia- non-Iron Deficiency	<11 g/dL	Ferritin >30 mg/L	Full Anemia evaluation: Hgb Electrophoresis Transferrin saturation Alpha Thalassemia B12 and Folate		Per provider management plan	
		MCV≤80	Recommend Electrophoresis			

Definition	Hemoglobin	Ferritin	Treatment	Nursing Education	Follow Up
At risk for anemia	11-12 g/dL		Oral Iron 325 mg daily or every other day	Nutritional education	
Mild to Moderate Iron Deficiency Anemia	9-10.9 g/dL		Oral Iron 325 mg daily or every other day	Nutritional education	Recheck CBC q 4-6 weeks- If Hgb rise <1gm: Discuss oral iron use, discuss barriers to use, consider higher doses Reassign plan based on trimester, Hgb, and Risk
Severe Iron Deficiency Anemia	<9 g/dL		Low risk- oral Iron 650 mg daily **High risk- consider IV iron if no improvement with oral iron	Nutritional education	Per provider management
Third Trimest	er-Universal scre	ening at 20	B weeks EGA		<u> </u>
At risk for anemia	11-12 g/dL		Oral Iron 325 mg daily or every other day	Nutritional education	
Mild to Moderate Iron Deficiency Anemia	9-10.9 g/dL		Low risk- oral iron 325mg dally or every other day **High risk- Consider IV iron if no improvement with oral iron	Nutritional education	Recheck CBC q 4-5 weeks If Hgb rise <1gm: Discuss oral iron use, discuss barriers to use, consider higher doses
Severe Anemia	<9 g/dL		Consider IV iron or Blood transfusion if no improvement with oral Iron		Reassign plan based on trimester, Hgb, and Risk

^{**}High risk for bleeding or for early delivery include, but not limited to- placenta previa, prior cesarean delivery x3, chronic placental abruption, declining blood products, multifetal gestation, placenta accreta spectrum

System changes

Provider education

 Changes to MA and RN workflows to include ferritin ordering for prenatal labs

Nursing education and empowerment through protocol guidelines



Prelim results:

- Decrease in anemia at 28 weeks by 2%
- Decreased anemia on admission from 2023 to Q2 2024
 - PPMC PWC- 15.6% -> 13.6%
 - St V PWC 13.6% -> 10.3%

