

NC Medicaid COVID-19 Vaccination Data and Strategy Overview

Elliot Krause, Data Policy Lead

Elliot.Krause@dhhs.nc.gov 3/24/2022 Logistics for today's webinar

Question during the live webinar



Technical assistance

technicalassistanceCOVID19@gmail.com

Medicaid Transformation Provider Experience Survey

- 2022 survey started March 15!
- Goal: Understand experiences of primary care and obstetrics/gynecology providers with transition to Prepaid Health Plans
- Survey of organizations (practices, medical groups, health care systems)
- First wave was Spring of 2021
- We had excellent participation
- Insights informed policy and discussions between DHHS and PHPs
- Look for email or mail from the Sheps Center for Health Services Research about the Medicaid Survey.
- We hope you will use this mechanism to help us improve the Medicaid Transformation!

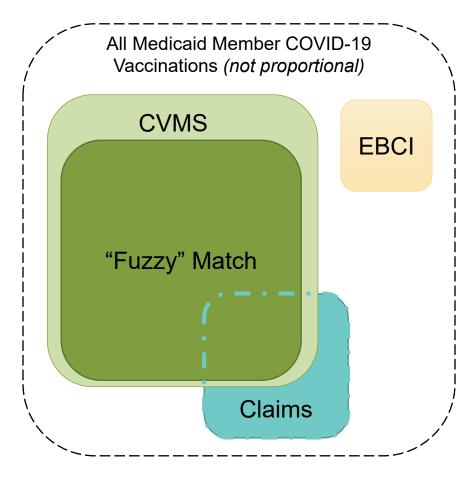
COVID-19 in the NC Medicaid Population

- 17% (455K of 2.7M) of beneficiaries have tested positive since the pandemic began, compared to 25% of the NC population (2.6M of 10.5M)
- There have been 11 deaths attributed to COVID-19 for every 10K beneficiaries (3K of 2.7M), compared to 21 deaths attributed to COVID-19 in the NC population for every 10K (22K per 10.5M) North Carolinians
- Average age of Medicaid members is 26.5, less than average age of 38.7 in NC

Sources: HIE/DPH/Medicaid COVID-19 Dashboard, NC COVID-19 Dashboard

Vaccination Data Sources

- CVMS:
 - Contains all vaccination records (except doses administered by some federal entities, e.g. DOD, VHA, IHS, BOP)
- EBCI:
 - Indian Health Service providers (federal) do not enter vaccinations into CVMS
 - Provides data directly to Medicaid on beneficiary vaccination status
- Claims:
 - Proof of insurance not consistently collected during first 6 months of vaccinations
 - Only ~20% of vaccinations have an accompanying claim
 - Includes information on COVID-19 vaccine hesitancy counseling services

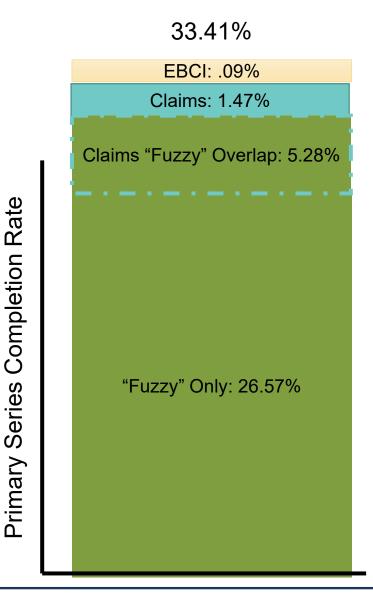


CVMS "Fuzzy" Match

- Most Medicaid vaccination data comes from fuzzy match process
- CVMS does not contain Medicaid ID, requiring a matching process
- Full name and DOB are used to link beneficiaries to CVMS vaccine recipients
- A match is made if names are very similar in spelling and the DOB is exact
- We can <u>estimate</u> the proportion of Medicaid beneficiaries that are vaccinated. There are factors that could push the true vaccination rate either higher (not making matches) or lower (false matches)

Vaccination Data Sources cont.

- Each data set is used in combination to calculate the Medicaid vaccination rate
- Vaccination rates are estimates because false matches may push the estimate higher or lower than the true rate



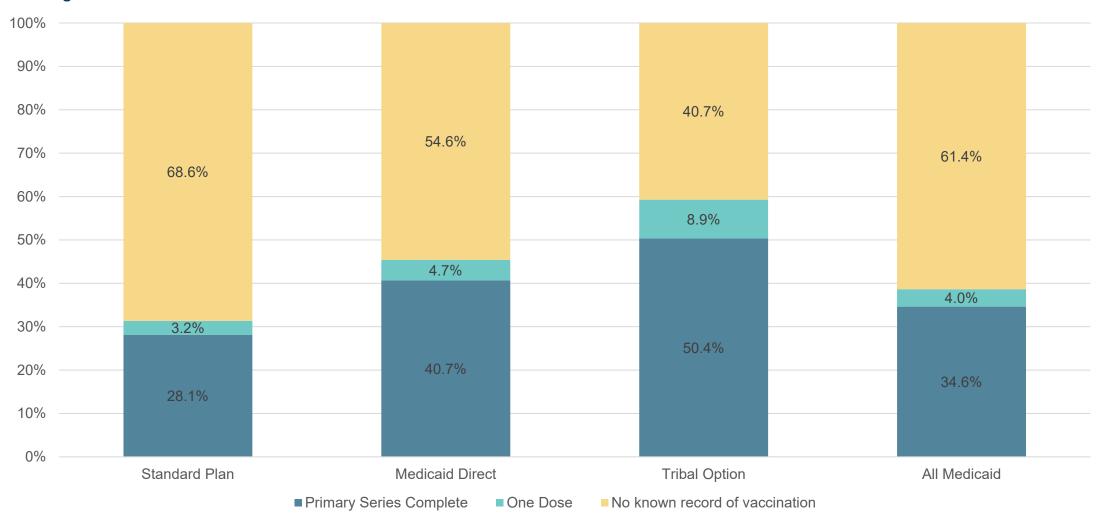
Rate

Series

Primary

Vaccination Rate by Program (12+)

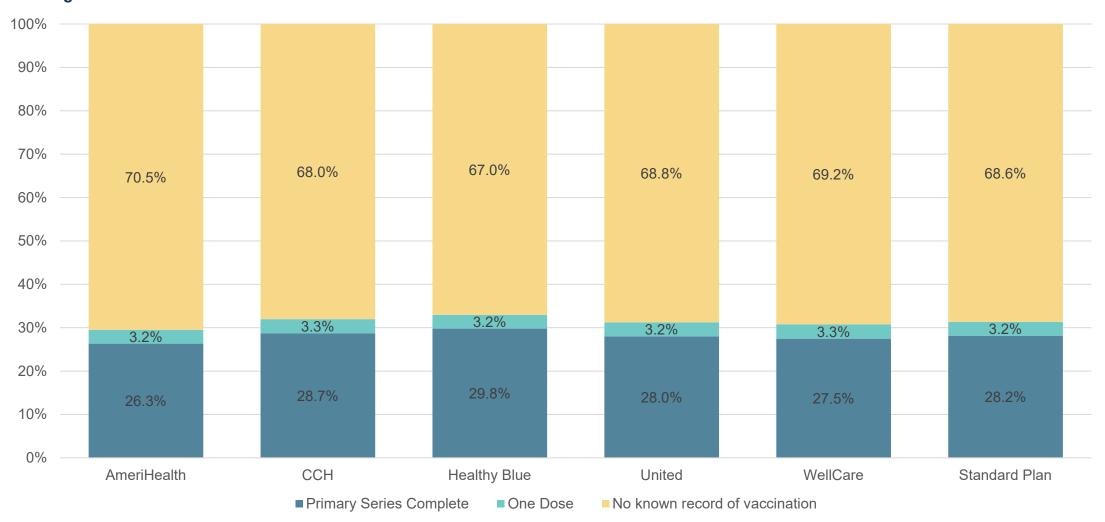
Through 1/31/2022



J&J captured in Primary Series Complete

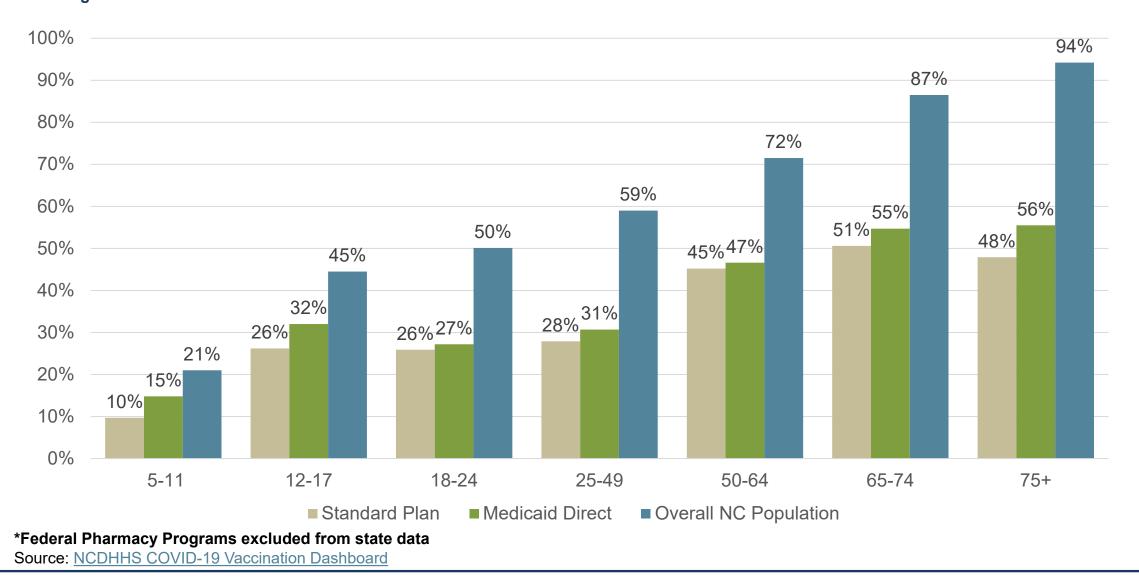
Vaccinations by PHP (12+)

Through 1/31/2022

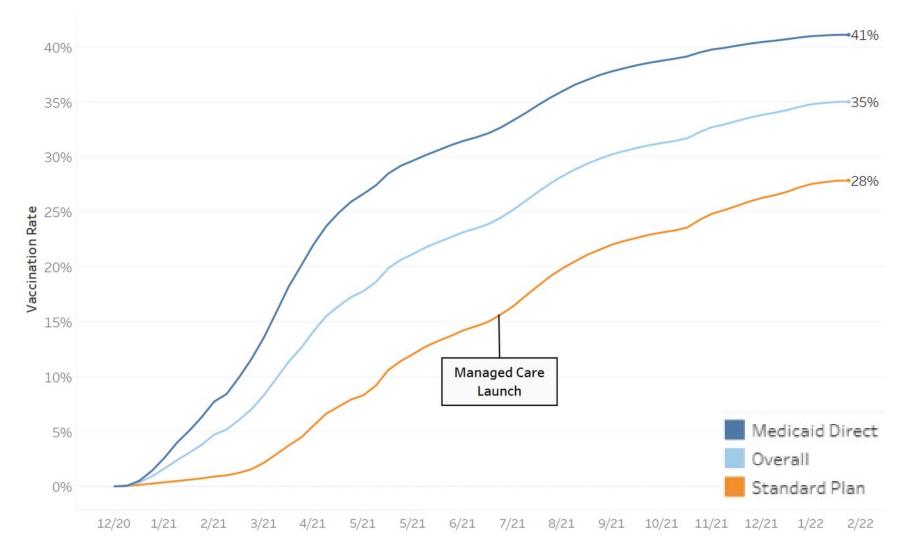


J&J captured in Primary Series Complete

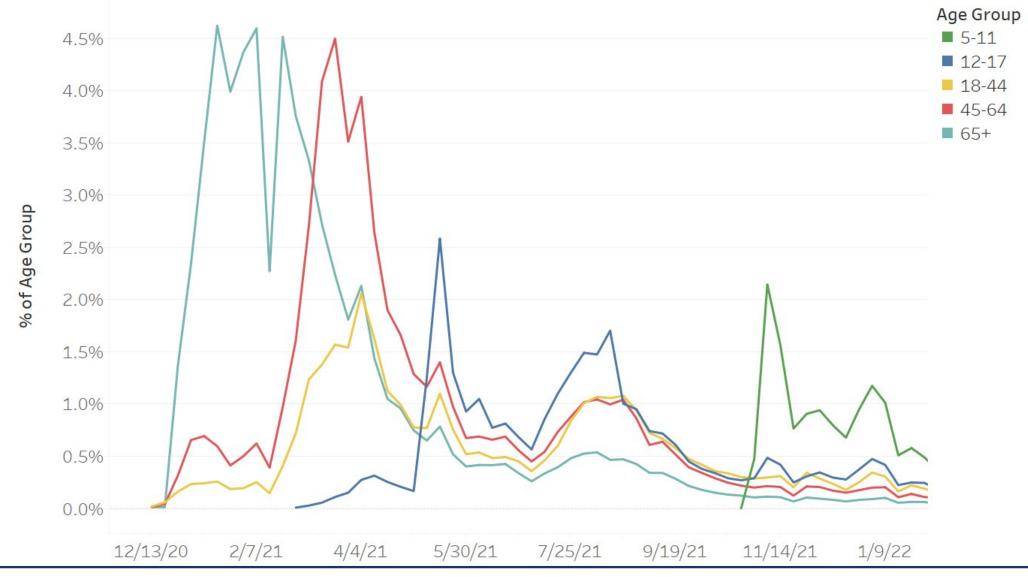
Medicaid Primary Series Completion Rate Compared to NC Overall Through 1/31/2022



Primary Series Completion Rate by Medicaid Program Over Time (Ages 12+) Through 1/31/2022

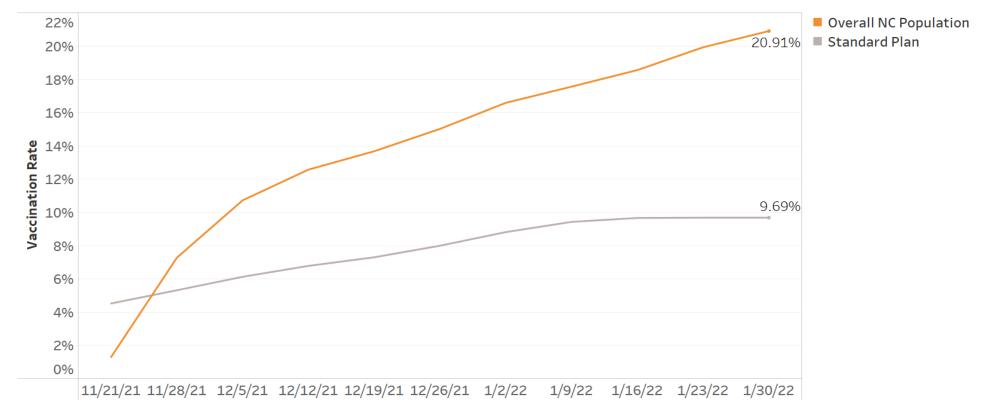


% who Received First Doses each Week by Age Group (All Medicaid) Through 1/31/2022

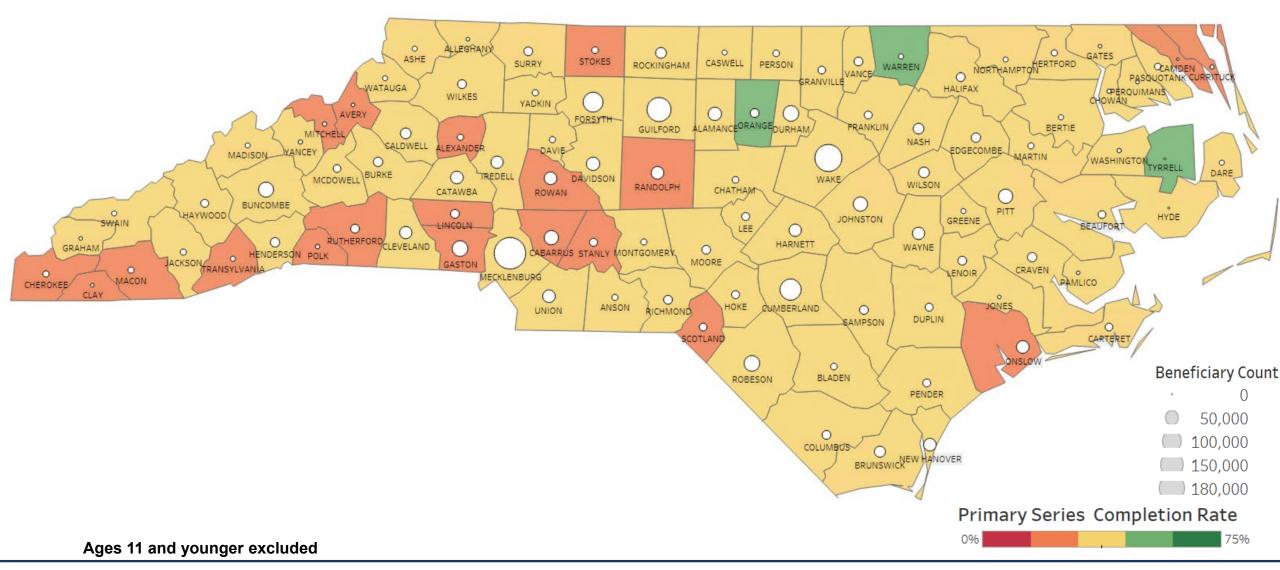


Primary Series Completion Rate Over Time (5-11) Through 1/31/2022

- 20.91% (186K of 889K) of North Carolinians years 5-11 have completed their primary series
- 9.69% (53K of 545K) of Standard Plan members years 5-11 have completed their primary series



Primary Series Completion Rate by County (All Medicaid) Through 1/31/2022



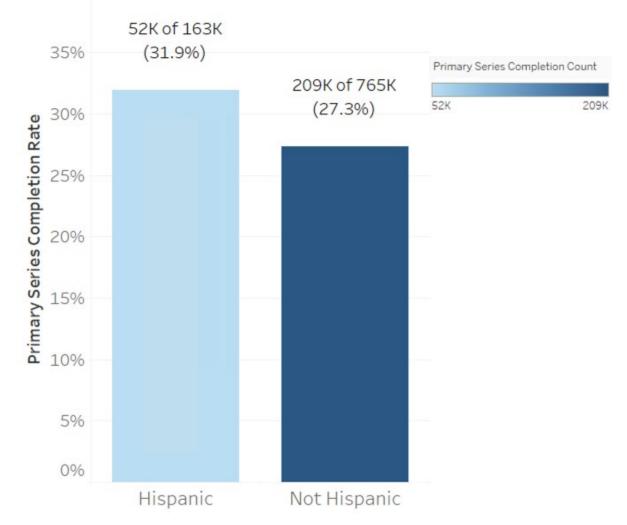
Primary Series Completion Rate by Race

Through 12/31/2022



Standard Plan beneficiaries only. Ages 11 and younger excluded because not eligible for vaccine at time of data pull

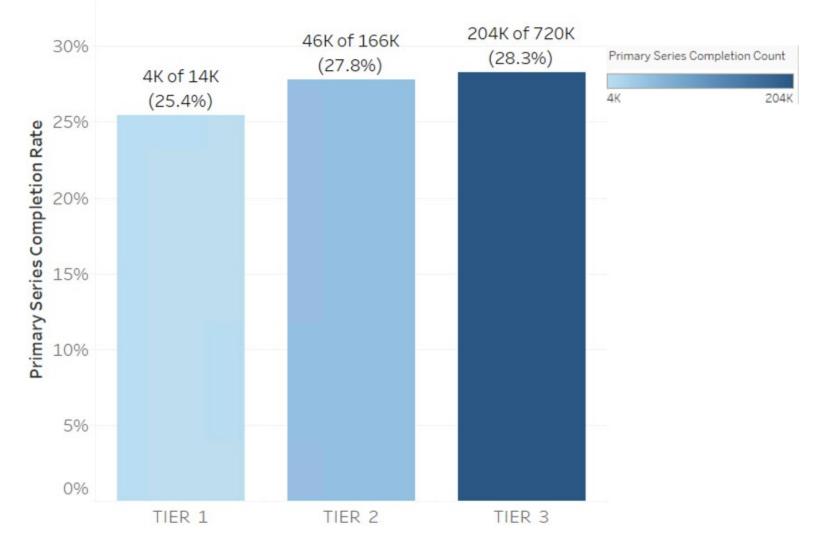
Primary Series Completion Rate by Ethnicity



Standard Plan beneficiaries only. Ages 11 and younger excluded because not eligible for vaccine at time of data pull

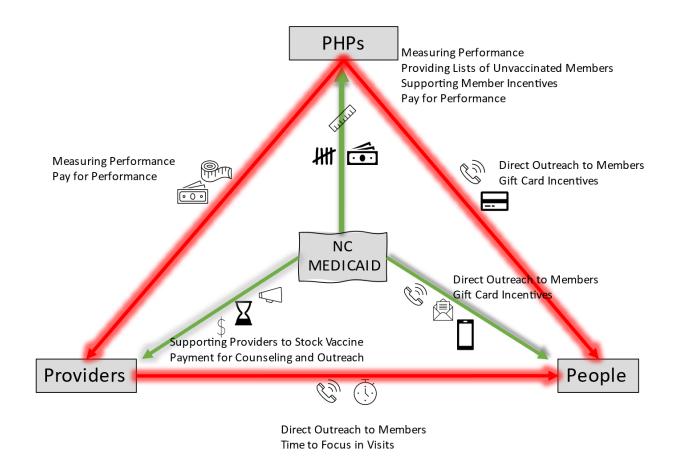
Primary Series Completion Rate by AMH Tier

Through 1/31/2022



Standard Plan beneficiaries only. Ages 11 and younger excluded because not eligible for vaccine at time of data pull

Levers NC Medicaid Is Using to Increase Vaccination Amongst Beneficiaries



Medicaid Vaccine Counseling (99401)

Through 1/31/2022

Vaccine Counseling for the 12-17 Population

- The primary series completion rate for the 12-17 counseled population is <u>30%</u> greater compared to the non-counseled population after 6/1* (23.51% vs 18.08%)
- Early data suggests 18 people ages 12-17 need to receive counseling for 1 beneficiary to be vaccinated beyond what would have occurred without counseling. With an average of 1.33 counseling sessions per beneficiary at a cost of \$32 per claim, this correlates to \$766 to shift one person to vaccination.**

*Beneficiaries 16 and older: Hesitant if not vaccinated by 6/1/21. Beneficiaries 12-15: Hesitant if not vaccinated by 6/26/21 (45 days after becoming eligible).

Member Incentive Programs

- PHPs and CCNC may establish programs that incentivize members for vaccinations
- The Department will reimburse a portion of the incentive payment
- Each incentive program must:
 - 1. Focus incentives to communities within the State with low COVID-19 vaccination rates
 - 2. Focus incentives to historically marginalized groups and communities
 - 3. Ensure equitable distribution of incentives in order to assure equitable outcome for enrollees

PHP Member Incentive Programs (access <u>here</u>)

| WellCare | United HealthCare | Healthy Blue | AmeriHealth Caritas NC | Carolina Complete Health |
|---|---|---|---|---|
| Who is Eligible? | Who is Eligible? | Who is Eligible? | Who is Eligible? | Who is Eligible? |
| • All members 5 years of age and up. | Members 5 years of age and up. | • All members 5 years of age and up. | Members age 5 years and older who receive | • Current eligible members for the vaccination |
| | | | 1 st or 2 nd COVID Vaccine Doses during the | incentive are age 5 years and older. |
| | | | campaign. | |
| Incentive Dates/Timeline | Incentive Dates/Timeline | Incentive Dates/Timeline | Incentive Dates/Timeline | Incentive Dates/Timeline |
| members who completed their vacentation | Eligible members will receive an email or | 2021 pilot program dates: October 1st | • First campaign from 11/1/21-2/28/22 | • Eligible members who receive a first, second, |
| (series) on or after 9/1/21 through 6/30/22 | direct mail with an invitation to participate | through January 30th | *may be extended through 6/30/22 and | or booster COVID-19 vaccination between |
| | Members who receive their first COVID | | adapted based on campaign results and in | 11/15/21 and 3/31/22 will receive a \$75 |
| Members may attest to their (or their | vaccine dose between 11/1/21 and 1/31/22 | | consultation with NC DHHS. | incentive, while rewards last.* |
| dependent's) vaccination status via web | will receive a \$50 gift card. | | | |
| portal, and gift card will be provided to them. | | | | |
| Member Incentive | Member Incentive | Member Incentive | Member Incentive | Member Incentive |
| Members will receive a Wal-Mart gift card in | Incentive offering to all vaccine-eligible | • Members who receive a series of 2 Moderna, | Pfizer or Moderna 1 st Shot: \$60 | Members will receive \$75 on their My Health |
| the amount of \$50. | members in the form of a \$50 gift card with | 2 Pfizer, or 1 Johnson & Johnson vaccine(s) | Pfizer or Moderna 2 nd Shot: \$100 | Pays Rewards card when they receive a first, |
| | appropriate restrictions. | choose from a digital or physical gift card | Johnson & Johnson Single Shot: \$100 | second, or booster vaccination.* |
| | | received via U.S. postal service. Multiple card | | |
| | | selections from retailers, restaurants, | Rewards are loaded onto the member's pre-paid | Every member receives a My Health Pays |
| | | Amazon. | CARE Card and can be used to purchase OTC health | card within two weeks of enrollment. If the |
| | | Reward value: | products, wellness products and healthy foods at | member does not have a My Health Pays |
| | | - November \$100 | participating retailers. Member is notified by mail | Rewards card, they should contact member |
| | | - December \$100 | when rewards are loaded to CARE Card. | services. |
| | | - January \$50 | | |
| How is it verified? | How is it verified? | How is it verified? | How is it verified? | How is it verified? |
| WellCare of North Carolina members will | Members will attest to their vaccine status | Proof of vaccination provided by member: | ACNC tracks vaccine claims paid to | Carolina Complete Health will use claims |
| attest to their vaccination status or a minor | by providing name of vaccine, date received | - Submit a photo of CDC vaccination card via | pharmacies or providers | data to determine when members receive |
| under their care's vaccination status by: | and location | the HealthyBlueNC.com member portal | ACNC identifies a member in a data source | the vaccination and are eligible for the |
| - following a link to a microsite | Incentive fulfillment available online or by | - Call Healthy Blue Member Services to | from the State | incentive.** |
| - https://wellcarerewards.inspireandperform | phone | verbally provide vaccination information. | Member attestation via Member Services or | |
| .com entering identifier information | Monitoring of vaccination rates of those | | the secure contact form on our website | • If there was not a claim, the member can |
| - entering vaccine information (vaccine | receiving the incentive will be performed by | | www.amerihealthcaritasnc.com | provide proof of vaccination by uploading a |
| brand, date of each shot depending on | comparison to state data | | and validated by ACNC | copy of their vaccination card online or |
| vaccine) | | | | mailing a copy to Carolina Complete |
| • The site will perform authentication by | | | | Health.*** |
| comparing identifier information to | | | | |
| enrollment files. | Mana information for mombane | Mana information for mombana | Nove information for mombane | |
| More information for members: | More information for members: | More information for members: | More information for members: | More information for members: |
| https://www.wellcarenc.com/covid-19/count-on- | https://myuhc.com/CommunityPlan/ | https://member.healthybluenc.com/ | https://www.amerihealthcaritasnc.com/covid- | www.carolinacompletehealth.com |
| me.html [wellcarenc.com] | HealthWellness [myuhc.com] | public/login | <u>19/vaccine-carecard.aspx</u> | <u>/vaccine</u> |

Family Planning (FP) Postcard Program

- Counties with low FP beneficiary vaccination rates were eligible to offer a \$100 incentive to FP beneficiaries that received their first dose of a COVID-19 vaccine during the incentive period
- Counties were invited to participate based on the proportion of unvaccinated FP beneficiaries, overall number of unvaccinated members, and whether the county participated in previous incentive programs
- FP beneficiaries in non-participating counties received a postcard letting them know where to get vaccinated



\$100 CARDS ARE AVAILABLE

to people 18 and older who get their first dose of a COVID-19 vaccine at the Cabarrus Health Alliance through December 21, 2021 - *while supplies last.*

For more information, call 704-920-1213

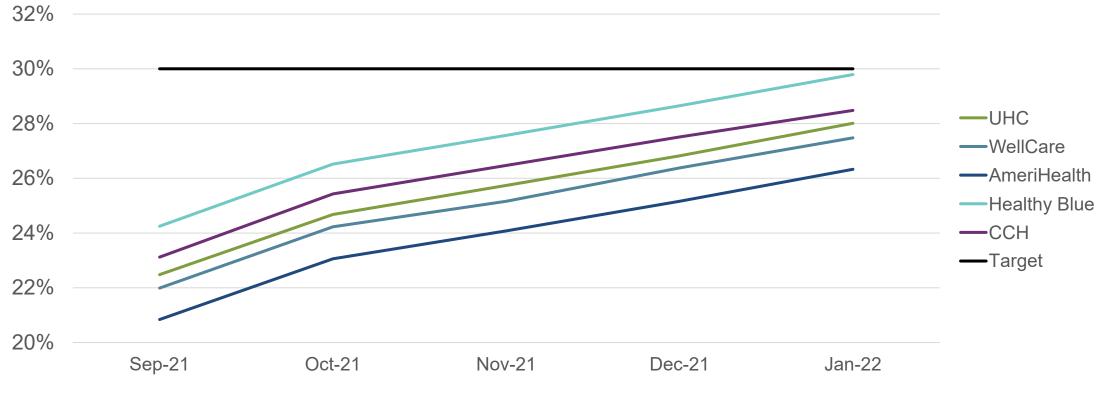
Cabarrus Health Alliance cabarrushealth.org 300 Mooresville Road Kannapolis, NC 28081

Standard Plan (SP) COVID Vaccination Incentive Program

- When the pooled primary series completion rate for the SP population (12+) reaches 30%, the PHPs will receive an incentive payment for each newly vaccinated beneficiary
- A PHP will receive \$100 for newly vaccinated members in counties at or above the state-wide PHP vaccination rate, and \$120 for newly vaccinated members in counties below the state-wide rate
- Program continues until June 30th, 2022, or until \$2M has been paid out in incentives across all PHPs

Primary Series Completion Rate by PHP

- Overall SP population (12+) primary series completion rate is **28.1%**
- Overall completion rate must reach 30.0% for incentive payments to begin



Ages 11 and younger excluded

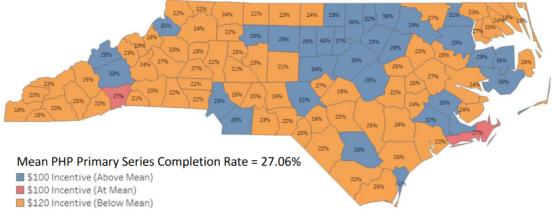
PHP COVID-19 Vaccination Report

NC DEPARTMENT OF HEALTH AND HUMAN SERVICES

PHP Medicaid COVID-19 Vaccination Incentive Program (through end of Dec 2021)

The Department is using the terminology "Primary Series Complete" in place of "Fully Vaccinated." Definitions remain the same.

County Incentive Payment Eligibility Status – Primary Series Completion (12+)



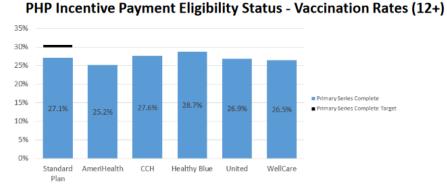
Opportunity Areas To Focus Vaccination Efforts

- The vaccination rate after 6/1/2021 for counseled beneficiaries ages 12-17 is 23.51%, while 18.08% for non-counseled beneficiaries ages 12-17. The Department is exploring whether efficacy of this intervention has diminished over time.
- Early data suggest that 18 people ages 12-17 need to receive counseling for 1 beneficiary to be vaccinated beyond what would have occurred without counseling.
- The full vaccination rate for age 50+ Standard Plan beneficiaries is 45%, and 83% for the age 50+ population in NC (hospitalization rates after contracting COVID-19 increase with age).
- Primary series completion rate for the 12+ American Indian Standard Plan beneficiaries is the lowest of any race at 21.0%, compared to the 12+ Standard Plan vaccination rate of 27.1%.

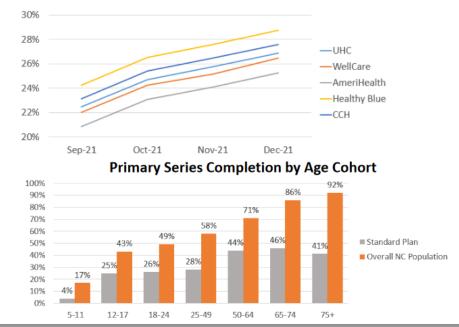
Department Updates

Recent COVID-19 Special Medicaid Bulletins

- Omicron Surge Flexibilities (1/27/22)
- Status of Federal Vaccine Mandates (1/24/22)
- Over-the-Counter Tests for Home Use (1/21/22)
- <u>Minimum Age Change; Permission to Administer Five Months Post-Second Dose (1/10/22)</u>
- <u>NC Medicaid Omicron COVIED-19 Surge (1/7/22)</u>



Primary Series Completion (12+) by PHP Since Program Start



Future Analyses

- 1. Understand the circumstances under which beneficiaries choose to be vaccinated
 - At what practice types do beneficiaries receive vaccinations?
 - What other services co-occur with their vaccinations?
 - Role of counseling modality and frequency of delivery?
- 2. Booster status

Medicaid Vaccination Strategies Going Forward



*

Continue to analyze data as made available to track improvements in vaccination rate by payer

Continue to highlight the importance of primary care providers stocking vaccine (i.e. during Fireside/Backporch chats) and data sharing

- Stress enhanced administration rate
- Study and report on impact of counseling and outreach

Partner with Managed Care

- PHP Executive teams are convening a work group to drive vaccination across the board
- PHPs are extending their member vaccine incentive programs to later dates
- PHPs can quality for a bonus based on vaccine performance once PHPs collectively hit 30% vaccination gate



Partner with Hospitals

- Continue administrative flexibilities for hospitals experiencing surge
- Encourage hospital owned practices to lean into vaccination efforts

OUESIONS?