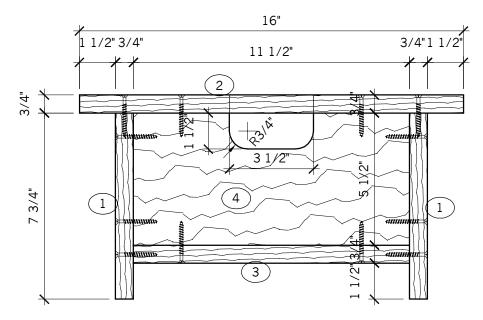
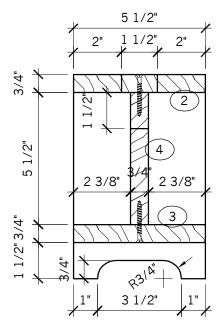
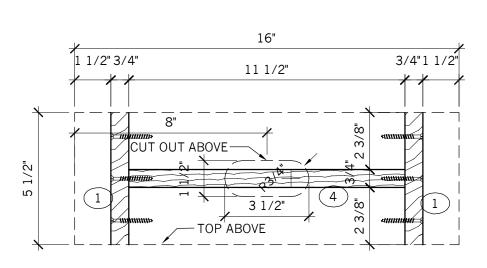


CONTESTANT #



C LONGIT SECTION SCALE: 1 1/2"=1'-0"









12/28/2022



INTRO WOODWORKING

SECTIONS
CALIFORNIA REGIONAL

DATE: 20)23	JOB #:			
DRAWN BY:	m	3"=1'-0"			
2 2 OF 4					

CONTESTANT #

BILL OF MATERIALS

#	QTY	DESCRIPTION	MATERIAL	THICKNESS	WIDTH	LENGTH	NOTES
1		Sides	Solid Stock	<u>3</u> " 4	5 ½"		
2		Тор	Solid Stock	<u>3</u> " 4			
3	1	Bottom	Solid Stock		5 ½"		Groove for back
4		Divider	Solid Stock	<u>3</u> "			Drill hole for knob
5							
6							
7							
8							
9							
10							

NOTES:

BILL OF MATERIAL INSTRUCTIONS

In this phase of the competition you will have to look at Sheets 1 & 2. You will have to calculate some dimensions while others are given. This portion of the competition is worth 85 of 1000 points.

ALL DIMENSIONS HAVE A $\pm \frac{1}{32}$ " TOLERANCE

12/28/2022

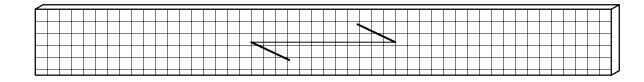


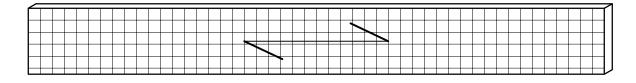
INTRO WOODWORKING

BILL OF MATERIALS
CALIFORNIA REGIONAL

^{DATE:} 2023	JOB #:				
DRAWN BY:	SCALE: NTS				
3					

CONTESTANT #





-YOU WILL RECEIVE ONE PIECE OF SOLID STOCK 1 @ $\frac{3}{4}$ " x 5 $\frac{1}{2}$ " ± x 96" ± (CUT IN HALF)

MATERIAL LAYOUT INSTRUCTIONS

Once you've completed your Bill of Materials, lay out your parts on the corresponding material by drawing a line vertically and/or horizontally to represent the part. Hint: Label your part with Item #, Description or Size; sketch any details the part may have.

This portion of the competition is worth 150 of 1000 points.

Note: Each square is scaled to 1" Squared.

12/28/2022



INTRO WOODWORKING

MATERIAL LAYOUT
CALIFORNIA REGIONAL

DATE: 2023	JOB #:			
DRAWN BY:	3"=1'-0"			
DWG. NO. 4				
	4 OF 4			